

GR-MD-02: Phase III Galectin-3 Inhibitor

July 2018

NASDAQ: GALT

www.galectintherapeutics.com



Forward-Looking Statements

This presentation contains, in addition to historical information, forward-looking statements within the meaning of the Private Securities Litigation Reform Act of 1995. These statements relate to future events or future financial performance and use words such as "may," "estimate," "could," "expect" and others. They are based on our current expectations and are subject to factors and uncertainties that could cause actual results to differ materially from those described in the statements.

These statements include those regarding potential therapeutic benefits of our drugs, expectations, plans and timelines related to our clinical trials, potential partnering opportunities and estimated spending for 2018 and beyond. Factors that could cause our actual performance to differ materially from those discussed in the forward-looking statements include, among others, our trials may not lead to positive outcomes or regulatory approval.

We may experience delays in our trials, which could include enrollment delays. Future phases or future clinical studies may not begin or produce positive results in a timely fashion, if at all, and could prove time consuming and costly. Plans regarding development, approval and marketing of any of our drugs are subject to change at any time based on the changing needs of our company as determined by management and regulatory agencies. Strategies and spending projections may change. We may be unsuccessful in developing partnerships with other companies or obtaining capital that would allow us to complete our clinical trials or further develop and/or fund any future studies or trials.

To date, we have incurred operating losses since our inception, and our future success may be impacted by our ability to manage costs and finance our continuing operations. For a discussion of additional factors impacting our business, see our Annual Report on Form 10-K for the year ended December 31, 2017, and our subsequent filings with the SEC. You should not place undue reliance on forward-looking statements. Although subsequent events may cause our views to change, we disclaim any obligation to update forward-looking statements.

Galectin is a development stage biotech company with an experienced team



Harold H. Shlevin, Ph.D., CEO and President

- Over 34 years of relevant experience
- · Solvay Pharmaceuticals, CEO
- · CIBA Vision Ophthalmics (n/k/a Novartis Vision), SVP & co-founder
- · Tikvah Therapeutics, Founder and CEO
- · CIBA-Geigy Pharmaceuticals



Adam Allgood, Pharm D., Clinical Development

- Over 30 years experience in clinical development, medical affairs & regulatory processes.
- · UCB Inc., Abbott Laboratories, Solvay Pharmaceuticals



Eli Zomer, PhD, Pharm Development

 Over 34 years of relevant experience: Koor Biotechnologies, Charm Sciences, Glycogenesis, HU Medical School (Jerusalem), and Harvard University



Jack W. Callicut, CFO

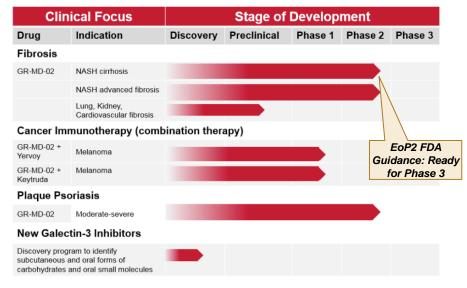
- · Over 27 years of relevant experience
- · Reach Health, CFO.
- Vystar Corporation, CFO,
- · Corautus Genetics, Deloitte



Rex Horton, Regulatory

- Over 29 years of experience; Director Regulatory Affairs at Solvay Pharmaceuticals and Chelsea Therapeutics; Georgia Institute of Technology
- · Head of regulation, quality assurance and manufacturing

Galectin Therapeutics is developing treatments where the galectin-3 protein is implicated in disease

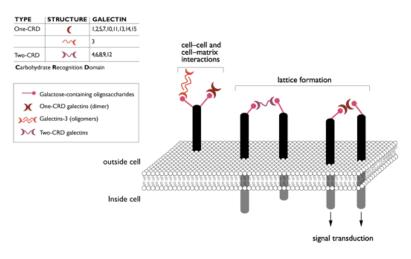


Key Highlights

- Clinically meaningful improvement shown in Phase 2 study in primary program,
 NASH cirrhosis without varices
 - First randomized clinical trial of any drug to demonstrate statistically significant positive efficacy in compensated NASH cirrhosis without varices
 - Demonstrated efficacy in a population with a high degree of clinical unmet need with no available therapies and few in development
 - Phase 3-ready after discussions with FDA
- Promising data in combination w/ market leading immuno-oncology agent,
 Keytruda
 - Investigator-initiated phase 1b clinical trial of GR-MD-02 in combination with Keytruda in advanced melanoma and other malignancies
 - 2 complete responses and 3 partial responses seen out of 8 treated patients with advanced melanoma
- Demonstrated activity in patients with moderate-to-severe plaque psoriasis
 - All 5 patients treated in phase 2a open label trial showed improvement in disease activity by an average of 50
- GR-MD-02 is protected by a strong and robust IP portfolio of 46 granted and 50 pending patents across a broad group of human diseases through at least 2031

4

GR-MD-02 targets and disrupts the function of galectin-3, which plays a major role in diseases that involve scarring of organs



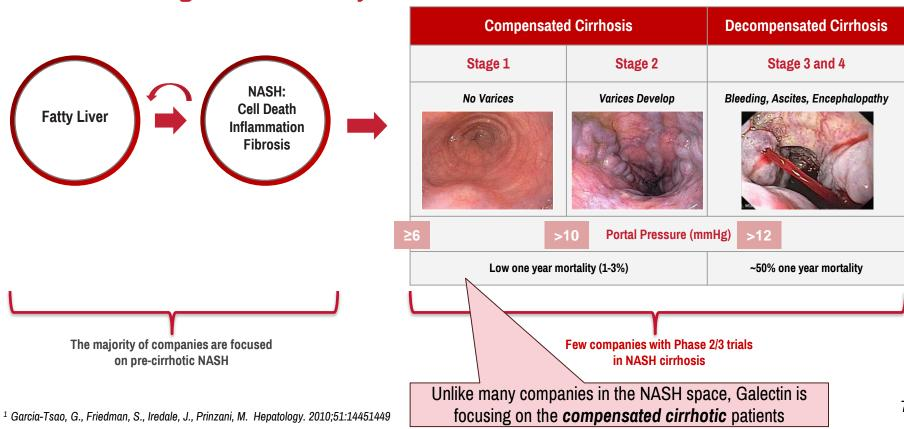
Galectin proteins' ability to dimerize creates the opportunity for galectins to link glycoproteins and form a lattice structure on the cellular surface and to promote cell-cell and cell-matrix interactions

- GR-MD-02 is a complex carbohydrate drug that binds to galectin-3 proteins and disrupts their function
- Galectin-3 plays a major role in diseases that involve scarring of organs including fibrotic disorders of the liver, lung, kidney, heart, and vascular system
- Galectin-3 expression is up-regulated in established human fibrotic liver disease, and disruption of Galectin-3 can markedly reduce liver fibrosis

Contents

- NASH Cirrhosis
- Cancer Immunotherapy Combination
- Psoriasis and Atopic Dermatitis
- Summary
- Appendix

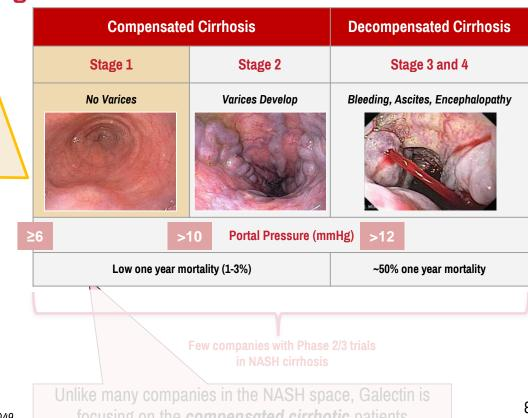
There is currently no treatment for NASH cirrhosis, a progressive disease that can lead to significant mortality



Patients with NASH cirrhosis without varices are at high risk for severe complications and have a high degree of unmet need

Significance of Targeting NASH Cirrhosis without Varices:

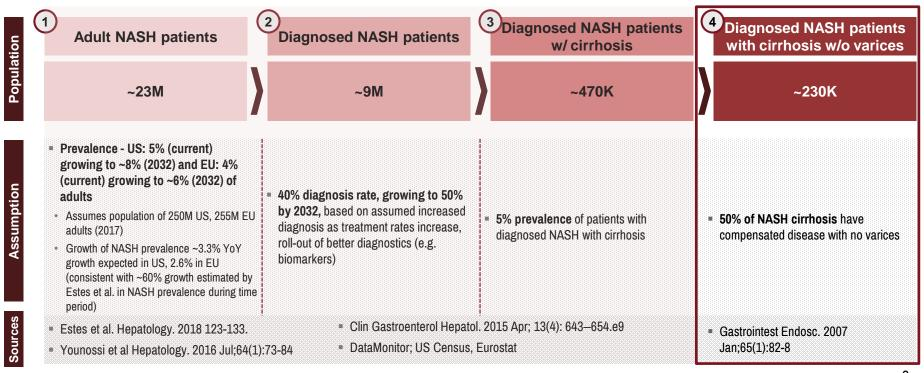
- Once NASH progresses to cirrhosis, patients are at risk for severe complications, liver failure, and death and the condition is not reversible with lifestyle changes alone
- Presence/absence of varices is part of standard care for NASH patients and is easily done by endoscopy, and an important goal of treatment of patients with Stage 1 is to prevent progression to varices and complications
- The only currently available therapy for NASH cirrhosis is liver transplant when clinical progression is severe



¹ Garcia-Tsao, G., Friedman, S., Iredale, J., Prinzani, M. Hepatology. 2010;51:14451449

GR-MD-02 targets the ~230,000 NASH patients with cirrhosis and without varices

Addressable Patient Population (2018 estimates, US and EU5)



NASH-CX was a randomized, double-blind, placebo-controlled phase 2b clinical trial that enrolled 162 NASH cirrhosis patients¹

Phase 2b Trial Design

Major Inclusion Criteria

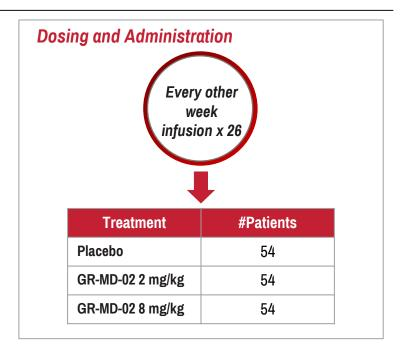
NASH cirrhosis (biopsy)

No cirrhosis complications

o HVPG² ≥ 6 mmHg

No or small varices (50:50)

Endpoints		Baseline	Week 54
Primary Endpoint	Portal Pressure: HVPG ²	✓	✓
Secondary Endpoints	Liver Biopsy ³	✓	✓
	Endoscopy (varices)	✓	✓
	Complications ⁴	✓	✓



hepatic encephalopathy, liver-related death, or transplant)

Additional trial data on website

10

¹ Subjects were enrolled across 36 sites in the US

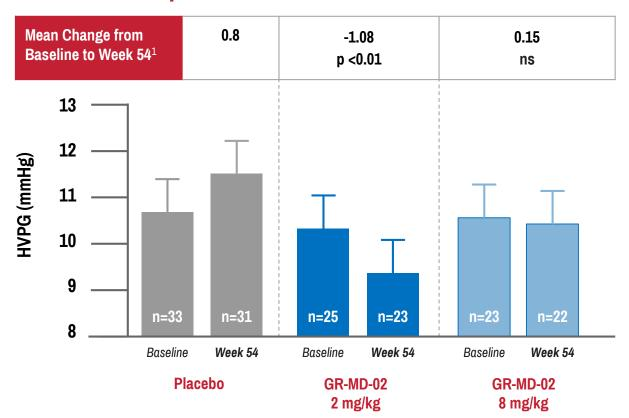
² HVPG = Hepatic Venous Pressure Gradient

³ Histologic staging & quantitative morphometry for collagen

⁴ Liver-related complications (varices/bleeding, ascites,

The GR-MD-02 2 mg/kg group showed a statistically significant reduction in HVPG from baseline to week 54 for patients without varices

Statistically significant effect of 2 mg/kg dose on change in HVPG at baseline



¹ ITT with LOCF, ANCOVA with LSD

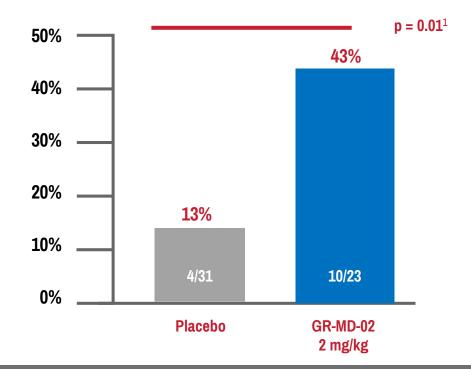
Mean ± SEM

43% of patients without varices in the GR-MD-02 2mg/kg group showed a ≥2 mmHg and ≥20% decrease from baseline compared to 13% in the placebo group

Percentage of Patients Who Had a Clinically Relevant Reduction in HVPG With:

- ≥ 2 mmHg Decrease From Baseline AND
- ≥ 20% Decrease From Baseline

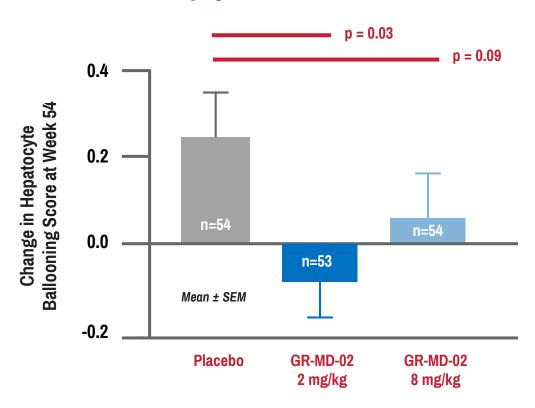
High bar to
demonstrating efficacy
that is contingent on
clinically important
reduction in HVPG from
baseline



¹ Chi Square

Patients in the 2 mg/kg treatment group showed statistically significant improvement of liver cell death on liver biopsy¹



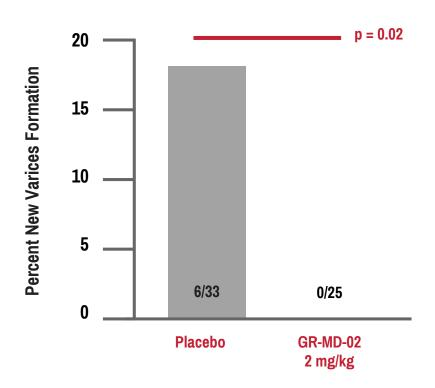


¹ITT population

Ordinal Logistic Regression Analysis

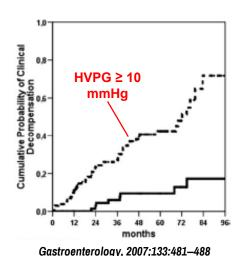
Significantly fewer new varices developed in treatment groups versus placebo, and no patients in the 2 mg/kg treatment group developed new varices





¹ Chi Square

GR-MD-02 has demonstrated efficacy in two clinically meaningful endpoints, where no current therapies exist



 Portal hypertension (PH) is a critical, clinically important consequence of cirrhosis and responsible for the majority of associated complications

- Portal pressures of ≥10 mmHg are associated with increased risk of decompensation, varices, hepatocellular carcinoma, and 1-year mortality
- For example, an HVPG ≥10 mmHg is associated with a 28% rate of varices development and 20% of first decompensation at two years
- Patients with an HVPG <10 mmHg have only a 10% chance of developing clinical decompensation (over median follow-up of 4 years)
- For patients with compensated cirrhosis and PH without varices, there are no specific therapies indicated for reducing PH and/ or directly treating the underlying liver disease
 - Beta-blockers are efficacious in improving outcomes in patients with portal hypertension and varices, but likely do not prevent development of varices/ slow disease progression in early stage cirrhosis patients
 - As a result, clinical guidelines in the US and EU do not recommend the use of beta-blockers for the prevention of variceal formation
- Further, Compensated cirrhosis patients with no major complications carry a median survival of >12 years, but compensated patients with varices have a worse prognosis (3.4% vs 1.0% one year mortality rates)

15

Sources: AASLD Practice Guidelines, Garcia-Tsao et al. HEPATOLOGY, VOL. 65, NO. 1, 2017; La Mura et al. World J Hepatol 2015 April 8; 7(4): 688-695 Baveno guidelines; Ripoll et al. GASTROENTEROLOGY 2007;133:481–488; Brunt, Semin Liver Dis., 2004; 24; UpToDate; Cordon, World J Gastrointest Endosc., 2012 312-322

GR-MD-02 was safe and well-tolerated

- No differences between treatment groups in the number of patients with treatment emergent adverse events (AEs), grade 3/4 AEs, serious adverse events (SAE), or grade 3/4 laboratory abnormalities
- All but 2 SAEs were unrelated to study drug; 2 patients in 8 mg/kg group had SAEs that were possibly related to study drug
- There was one death due to complications of a surgical procedure that was unrelated to study drug
- There was a low patient dropout rate of 6% which suggests the drug was well tolerated and patients were adherent to the regimen (only one patient was removed from study for an AE possibly related to study drug)

	Total (n=162)	PLB (n=54)	GR2 (n=54)	GR8 (n=54)
All adverse events	1422	464	541	417
Grade 3-4 (patients (total events))	31 (69)	10 (19)	10 (22)	11 (28)
SAE¹ (patients (total events))	25 (39)	9 (13)	5 (10)	11 (16)
Rx stopped due to AE	5	0	0	5 ²
Death	1	0	1 ³	0
Grade 3/4 lab (patients (total events))	8 (15)	3 (3)	2 (2)	3 (10)

¹ Two SAEs were determined by the PI to be possibly related to study drug (transient ischemic attack and worsening of hyponatremia, both GR8); All others SAEs were felt to be unrelated to study drug

² Possibly related to drug: spasmodic cough (1); Unrelated to study drug: esophageal variceal bleeding (2), sepsis (1), pancreatitis (1)

³ Pulmonary embolism following hernia repair surgery, judged to be unrelated to study drug

Positive effects of GR-MD-02 shown in a subset of patients in the NASH-CX trial has allowed the company to reach its current Phase 3-ready development trajectory

After incorporating advice and guidance from the FDA, Galectin announced on May 14, 2018 that the Company is proceeding with plans for a Phase 3 clinical trial program for GR-MD-02 in NASH cirrhosis



Target Patient Population

 Patients with NASH cirrhosis without esophageal varices

Primary Endpoint

 Change in hepatic venous pressure gradient (HVPG)

<u>OR</u>

Progression to esophageal varices

Details of the Phase 3 clinical trial design, including projected timing and cost, will be announced once the planning phase has been completed



Summary of GR-MD-02 in NASH Cirrhosis

NASH-CX is the first clinical trial to show positive results in compensated NASH cirrhosis without esophageal varices

- Clinically meaningful effect in reducing portal pressure in a subgroup of patients
- Improvement in liver cell death, a key component of NASH
- Reduction in the development of new esophageal varices
- Drug was safe and well-tolerated
- Following leadership meeting with FDA in May 2018, determined to be Phase 3-ready
- The presence of varices is part of STD care for patients and can easily be done with endoscopy
- 50% of NASH patients do not have varices when diagnosed
- Further awareness of NASH will lead to early diagnosis which will increase the number of patients without varices

These results will propel development program to the next stage

- Ongoing data analysis (pharmacokinetics of drug levels, serum biomarkers) and preparation of clinical study report
- Proceeding with plans for a phase 3 clinical trial program

Contents

- NASH Cirrhosis
- Cancer Immunotherapy Combination
- Psoriasis and Atopic Dermatitis
- Summary
- Appendix

GR-MD-02 is believed to provide a novel mechanism of action with potentially important advantages in combination immunotherapy

FOCUS ON IMMUNOTHERAPY

Galectin-3 secreted by cancer cells into the tumor microenvironment reduces the ability of immune system to fight cancer



MARKET OPPORTUNITY

Even with newly approved drugs, a substantial unmet medical need remains in melanoma and multiple other cancers



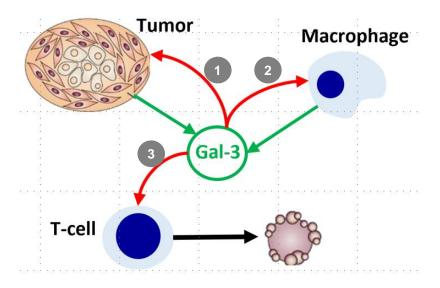
CRITICAL COLLABORATION ESTABLISHED

- Providence Cancer Center in Portland, Oregon
- Performed preclinical studies showing efficacy of GR-MD-02 with checkpoint inhibitors
- Conducting and funding phase 1b clinical trial



Additional information available on website

Gal-3 has an effect on cancer cells, macrophages, and T-cells in the tumor microenvironment

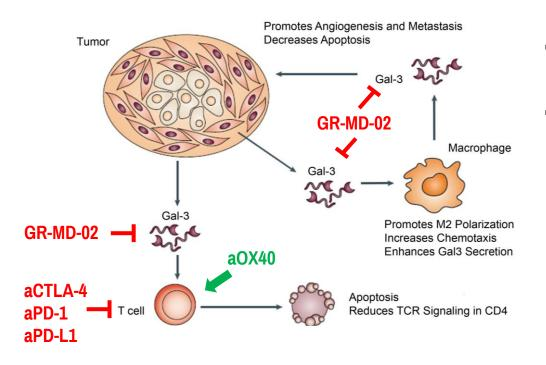


Gal-3 is produced by both tumor cells and macrophages and has multiple effects, including:

- 1 Promoting angiogenesis and metastasis of cancer cells
- Promoting macrophage M2 polarization, increasing chemotaxis to recruit more macrophages, and enhancing gal-3 secretion
- 3 Reducing T cell receptor signaling promoting T-cell apoptosis (cell death) thereby blocking immune effects on tumor cells

© 2018 Galectin Therapeutics | NASDAQ: GALT

The galectin-3 inhibitor GR-MD-02 appears to augment the anti-tumor activity of cancer immunotherapies

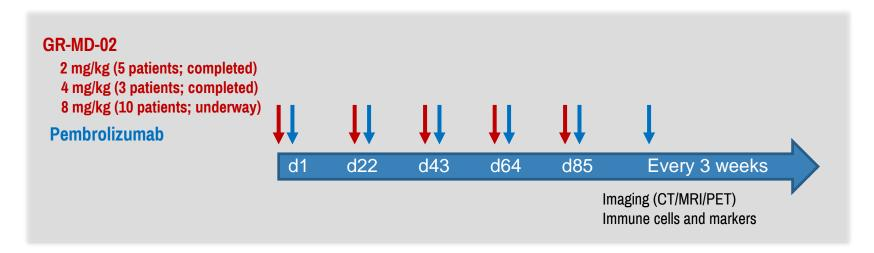


- As a result of the multipronged effect on the immune system, a galectin-3 inhibitor could have synergistic effects with other immunotherapies
- Pre-clinical studies have shown positive effects on multiple tumors when GR-MD-02 was combined with:
 - Checkpoint inhibitors:
 - Anti-CTLA-4 (ipilimumab; Yervoy)
 - Anti-PD-1 (pembrolizumab; KEYTRUDA)
 - T-cell agonists
 - Anti-OX40 (in development)

Phase 1B trial was initiated of GR-MD-02 plus pembrolizumab (KEYTRUDA) in patients with metastatic melanoma and other cancers

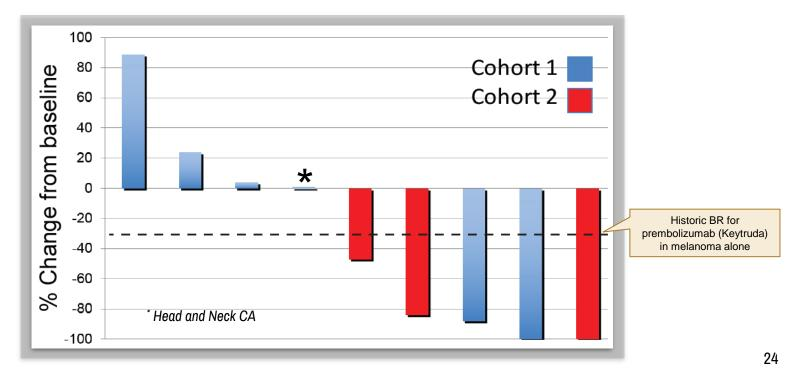
GR-MD-02 used in combination with a flat dose (200 mg) of pembrolizumab in the following patients:

- Metastatic melanoma with progression after other treatment including pembrolizumab alone
- Recurrent or metastatic HNSCC with progression after other treatment



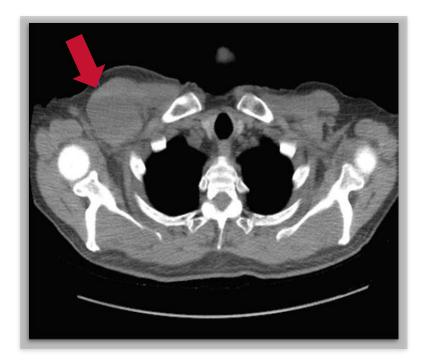
Response rate of 62.5% in melanoma for patients on GR-MD-02 plus pembrolizumab compares favorably to 33% best response of pembro alone

Waterfall plot of best objective clinical response post treatment (RECIST 1.1)



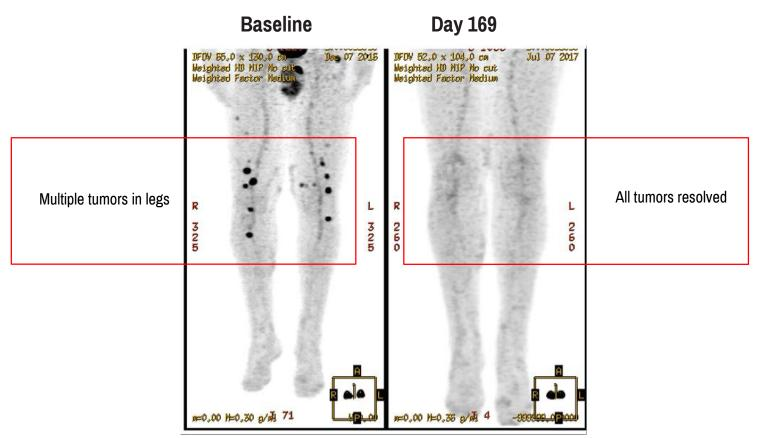
CT scan shows resolution of a large, intramuscular melanoma deposit

Baseline Day 85





Multiple PET scan detected melanoma deposits resolved

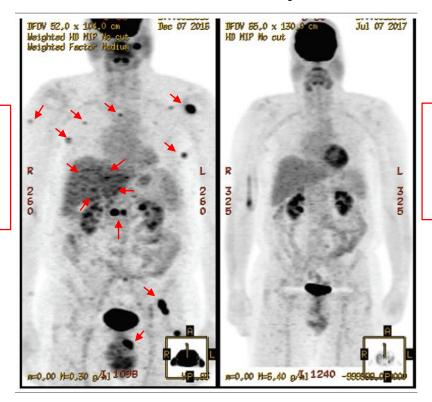


Multiple PET scan detected melanoma deposits resolved

Baseline

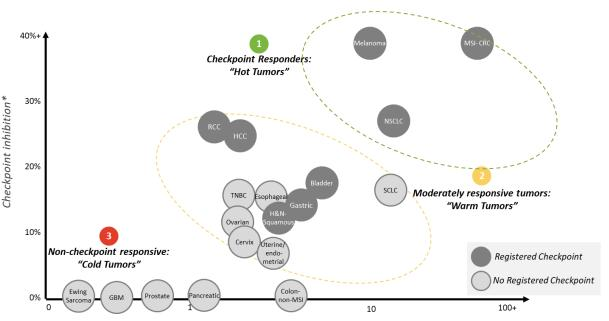
Day 169

Multiple tumors throughout body (red arrows)



All tumors resolved: normal contrast seen in heart, kidneys and bladder

Potential additional indications in which to approach oncology market, beyond melanoma



Somatic Mutation Rate (frequency per Mb)

- "Hot" Tumors: highly immunogenic
 T cell responsive tumors with
 medium/ high somatic mutation rate
 - GR-MD-02 could address needs of patients un-responsive or resistant to PD-1 treatment
- 2 "Warm" Tumors: tumors with moderate to low responses to PD-1 therapy
 - Potential to deploy GR-MD-02 along side checkpoint inhibitors in tumors in which immunosuppressive pathways may limit checkpoint responses



GR-MD-02 in Combination Cancer Immunotherapy

- As a galectin-3 inhibitor, GR-MD-02 may represent a novel mechanism of action that is believed to be differentiated from the many other drugs being tested
- Potentially important advantages in combination immunotherapy
 - Enhancement of activity with multiple agents and tumors (pre-clinical)
 - Potential novel and unique markers of anti-tumor activity
 - Encouraging enhancement of tumor response in phase 1 study
 - No increase adverse events when used in combination immunotherapy
 - Cost of manufacture is relatively inexpensive compared to biologics
- Third patient cohort treated with GR-MD-02 8 mg/kg, which will enroll at least 10 additional patients, is well underway with results anticipated in mid-2018

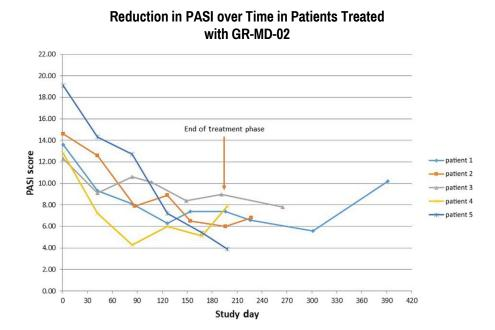
Additional information available on website

Contents

- NASH Cirrhosis
- Cancer Immunotherapy Combination
- Psoriasis and Atopic Dermatitis
- Summary
- Appendix

GR-MD-02 has shown activity in moderate-to-severe plaque psoriasis

- GR-MD-02 inhibits galectin-3, a protein that binds to galactose containing glycoproteins and modulates inflammatory responses and is linked to the expression of targets of current psoriasis therapeutics
- All 5 patients treated in phase 2a open label trial showed improvement in disease activity by an average of 50% (one improved by 82%)
- There were no drug-related serious adverse events
- Additional evidence that drug is effective in a human disease with increased galectin-3



Contents

- NASH Cirrhosis
- Cancer Immunotherapy Combination
- Psoriasis and Atopic Dermatitis
- Summary
- Appendix

Summary of Drug Development Program

- GR-MD-02 is a novel antigalectin-3 drug that may modulate the immune system and may improve multiple diseases
- NASH Cirrhosis is a major unmet medical need with a large potential market
 - Galectin-3 is important in development of NASH cirrhosis
 - NASH-CX trial is first and only positive phase 2 clinical data in a subset of patients without esophageal varices
 - GR-MD-02 was safe and well-tolerated and improved portal pressure, liver biopsy, and reduced development of varices
 - · GALT is competitively well positioned in the industry
 - Following leadership meeting with FDA in May 2018, determined to be phase 3-ready

Combination cancer immunotherapy

- Galectin-3 important in cancer immunity with encouraging early clinical results
- Large potential to improve results of cancer immunotherapy
- GR-MD-02 has shown activity in moderate-to-severe plaque psoriasis
- Sufficient funding for operations into mid-2019

Additional Information

Company Website:

http://galectintherapeutics.com/

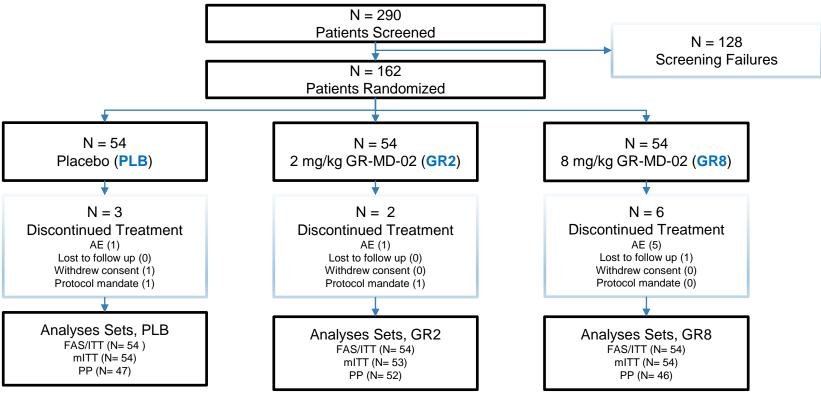
Recent Filings:

- 8K June 12, 2018:
 https://www.sec.gov/Archives/edgar/data/1133416/0001193125
 18190059/d600642d8k.htm
- 10Q March 31, 2018:
 https://www.sec.gov/Archives/edgar/data/1133416/0001193125
 18160824/d711808d10q.htm
- 10K December 31, 2017:
 https://www.sec.gov/Archives/edgar/data/1133416/0001193125
 18100592/d498563d10k.htm

Contents

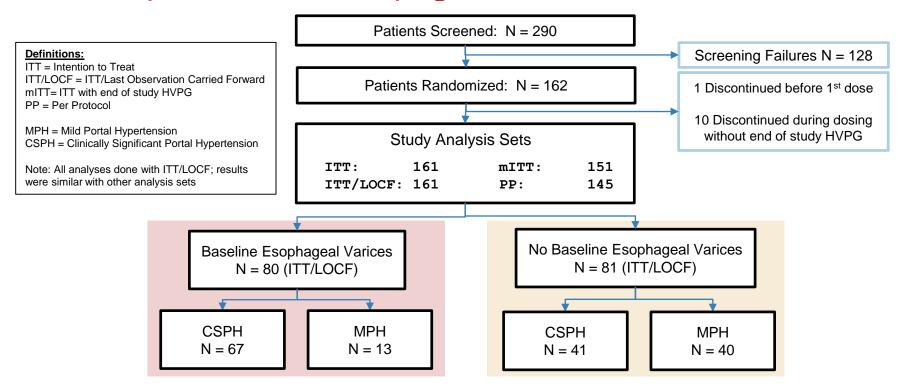
- NASH Cirrhosis
- Cancer Immunotherapy Combination
- Psoriasis and Atopic Dermatitis
- Summary
- Appendix

Patient Populations: Total Group



Demographic characteristics (age, gender, BMI, nationality, diabetes) and baseline HVPG measurements were balanced across the three treatment groups in study analysis sets

Patient Populations Based on Esophageal Varices



Demographic characteristics (age, gender, BMI, nationality, diabetes) and baseline HVPG measurements were balanced across the three treatment groups in study analysis sets

Study Demographics & Baseline Assessments

	Total	Placebo	GR2	GR8
	(n=162)	(n=54)	(n=54)	(n=54)
Age, years; median (IQR)	59 (52, 65)	59 (53, 64)	60 (53, 65)	58 (51, 63)
Female, n (%)	113 (70)	36 (67)	34 (63)	43 (79)
Non-Hispanic White, n (%)	132 (81)	46 (85)	46 (85)	40 (74)
BMI, kg/m²; median (IQR)	34 (31, 39)	34 (30, 38)	36 (31, 41)	35 (31, 38)
Diabetes, n (%)	100 (62)	32 (59)	32 (59)	36 (67)
AST (U/L) mean ± SD	49.8 ± 33.8	51.9 ± 48.2	48.3 ± 23.0	49.3 ± 24.8
ALT (U/L) mean ± SD	47.1 ± 34.1	48.1 ± 38.1	42.4 ± 21.0	50.9 ± 40.1
ELF Score mean ± SD	10.7 ± 1.2	10.8 ± 1.1	10.7 ± 1.2	10.7 ± 1.2
NAFLD Activity Score	4.2 ± 1.6	4.2 ± 1.5	4.3 ±1.3	4.2 ± 1.6
Ishak Stage (5/6)	48/123	13/41	20/43	15/39
Collagen (%) mean ± SD	10.5 ± 6.1	10.8 ±6.5	9.7 ± 5.9	11.0 ± 6.1

IQR=interquartile range; BMI=body mass index; AST=aspartate transaminase; ALT=alanine transaminase; ELF=enhanced liver fibrosis; NAFLD=non-alcoholic fatty liver disease

Baseline HVPG (mmHg) in Patient Groups

	Total Mean ± SD (n)	Placebo Mean ± SD (n)	GR2 Mean ± SD (n)	GR8 Mean ± SD (n)
Full Analysis Set	12.2 ± 4.2 (162)	11.6 ± 4.0 (54)	12.4 ± 4.3 (54)	12.7 ± 4.2 (54)
CSPH Sub-group	14.3 ± 3.4 (108)	14 ± 3.1 (33)	14.2 ± 3.9 (37)	14.8 ± 3.1 (38)
MPH Sub-Group	7.9 ± 1.2 (53)	7.8 ± 1.3 (21)	8.2 ± 1.0 (16)	7.8 ± 1.3 (16)
No Varices Sub-Group	10.6 ± 3.5 (81)	10.8 ± 3.8 (33)	10.3 ± 2.9 (25)	10.7 ± 3.8 (23)
With Varices Sub-Group	13.9 ± 4.2 (80)	12.9 ± 4.1 (21)	14.2 ± 4.6 (28)	14.2 ± 3.9 (31)

There were no statistical differences between the three treatment groups for any of the measures. CSPH=clinically significant portal hypertension (≥ 10 mm Hg). MPH=mild portal hypertension (≥ 6 and < 10 mm Hg).

Pembrolizumab plus GR-MD-02 Patients: Cohorts 1 and 2

Cohort	Diagnosis	Gender	Age	Disease Sites	Prior Treatments	Response
1	Melanoma	Male	76	Subcutaneous (SQ), lung	Surgery/IL-2/RT/oncolytic virus/Yervoy	PR
1	Melanoma	Female	63	SQ, muscle, lymph node (LN)	Interferon/Yervoy	SD→PD
1	Melanoma	Female	82	SQ, bone, LN	Surgery, Radiation	PD
1	Melanoma	Male	62	Brain/bone/lung/SQ/LN/liver	IL-2, Yervoy, Opdivo	SD→PD
1	Melanoma	Male	65	SQ, LN, lung	Vemurafenib, Dabrafenib + Trametinib	CR
1	H & N Cancer	Male	55	LN	Surgery	SD→PD
2	Melanoma	Female	70	LN, lung	Surgery, IL-2, Radiation	PR
2	Melanoma	Male	83	Lung, pleura	Surgery	CR
2	Melanoma	Male	37	LN	Surgery	PR

SD=stable disease; PD=progressive disease; PR=partial response; CR=complete response